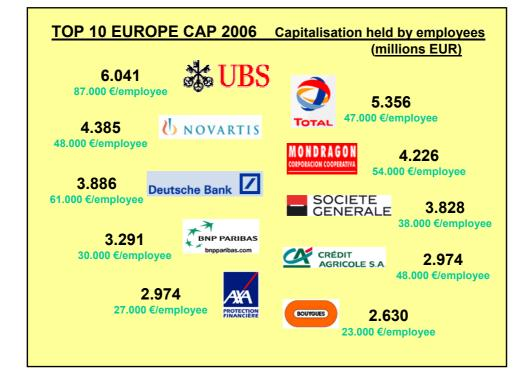
# The European Employee Ownership Top 100

Sixth European Meeting of Employee Ownership Brussels, 14-15 December 2006





#### TOP 10 EUROPE CAP 2006 Capitalisation held by employees





39.590 millions Euro held by employees (6,16%)

913.118 employees







43.357 Euro by employee





FRANCE 6, SWITZERLAND 2 SPAIN 1, GERMANY 1














%EO	2,25%
EO held cap	447 M EUR
Employees	344.902
EO cap/employee	1.300 EUR



## EUROPE CAP 100 – 2006 Capitalisation held by employees (Top 100 largest European employee owned companies)

### 8.4 millions employees

if 4 people/family

- = 34 millions people
- = 10% European population

# 105 billions Euro equity held by EO (3,02% employee-owned)

12.500 Euro per employee in average

#### 1.000 largest European companies (capitalisation)

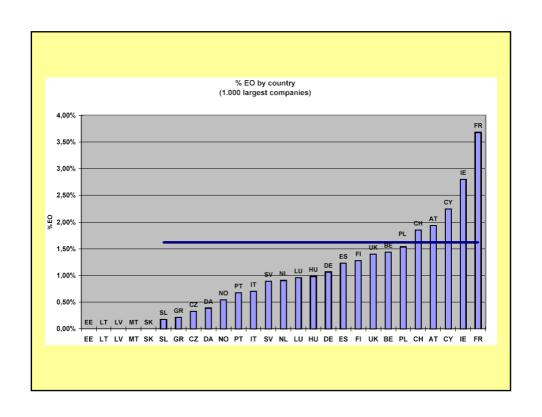
### 26 millions employees

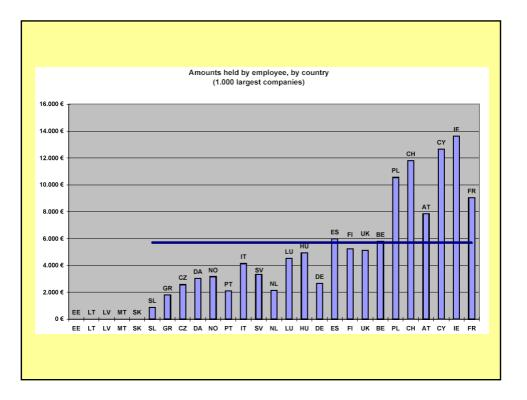
- if 4 people/family
- = 100 millions people
- = 25% European population

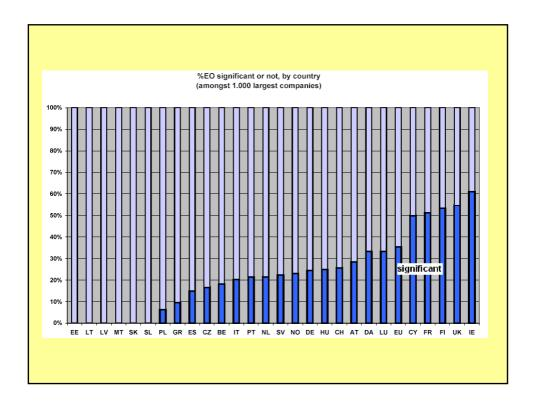
89,9% companies have employee ownership 35,4% have significant employee ownership

142 billions Euro equity held by EO (1,62% employee-owned)

5.700 Euro per employee in average (compared with 12.500 Euro in the Top100 companies)







% EO significant (1.000 largest companies)

Employee owners hold a significant part (1% and more of capitalisation) in 35,4% of European largest companies

61,1%
54,7%
53,3%
51,2%
50,0%
35,4%
33,3%
33,3%
28,6%
25,8%
25,0%
24,5%
23,1%
22,4%
21,6%
21,4%
20,3%
18,2%
16,7%
14,9%
9,5%
6,3%
0,0%
0,0%
0,0%
0,0%
0,0%
0,0%

### 1.000 largest European companies

(by capitalisation)

% held by employees

6% and more 64 companies

(strategic, decisive or controling)

3% and more 177 companies

(big)

1% and more 364 companies

(significant)